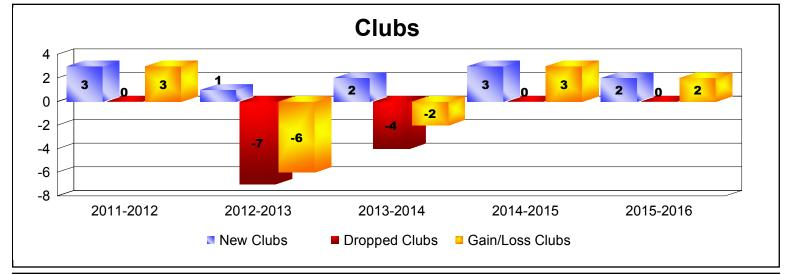
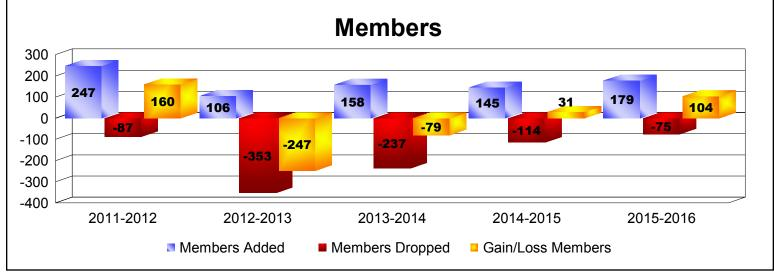
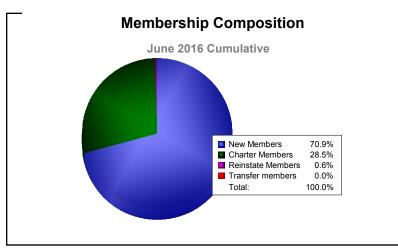
District M 2

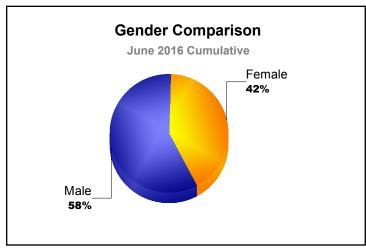
As of June 2016 Cumulative

Year	New Clubs	Dropped Clubs	Gain/ Loss Clubs	New Members	Charter Members	Reinstate Members	Transfer Members	Total Member Added	Total Members Dropped	Gain/ Loss Members
2011-2012	3	0	3	165	75	6	1	247	-87	160
2012-2013	1	-7	-6	73	30	2	1	106	-353	-247
2013-2014	2	-4	-2	103	52	2	1	158	-237	-79
2014-2015	3	0	3	68	75	2	0	145	-114	31
2015-2016	2	0	2	127	51	1	0	179	-75	104
Average	2	-2	0	107	57	3	1	167	-173	-6









MBR0065 Page 1 of 1 9/15/2016 10:46:42AM